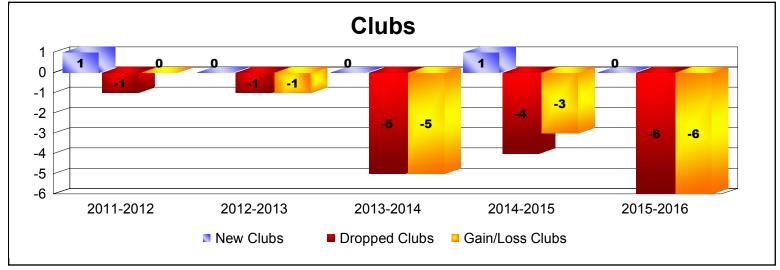
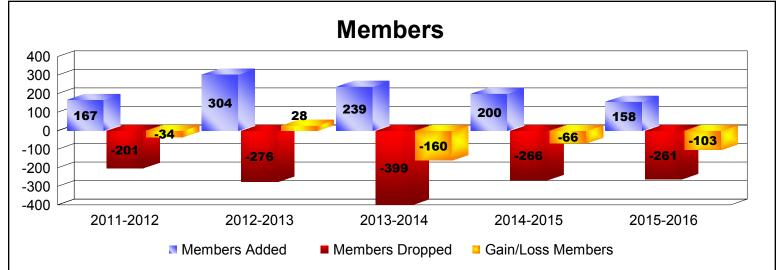
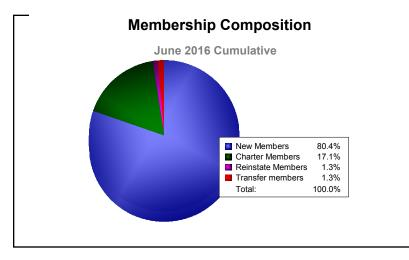
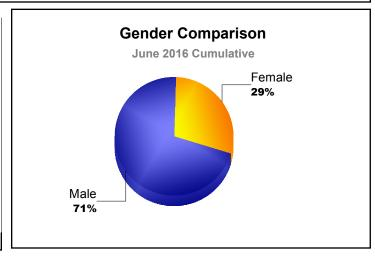
District 2 T1 As of June 2016 Cumulative

Year	New Clubs	Dropped Clubs	Gain/ Loss Clubs	New Members	Charter Members	Reinstate Members	Transfer Members	Total Member Added	Total Members Dropped	Gain/ Loss Members
2011-2012	1	-1	0	127	22	15	3	167	-201	-34
2012-2013	0	-1	-1	260	0	35	9	304	-276	28
2013-2014	0	-5	-5	177	1	54	7	239	-399	-160
2014-2015	1	-4	-3	158	23	10	9	200	-266	-66
2015-2016	0	-6	-6	127	27	2	2	158	-261	-103
Average	0	-3	-3	170	15	23	6	214	-281	-67









MBR0065 Page 1 of 1 9/15/2016 10:40:53AM